Bird's Nest Ams Round 1

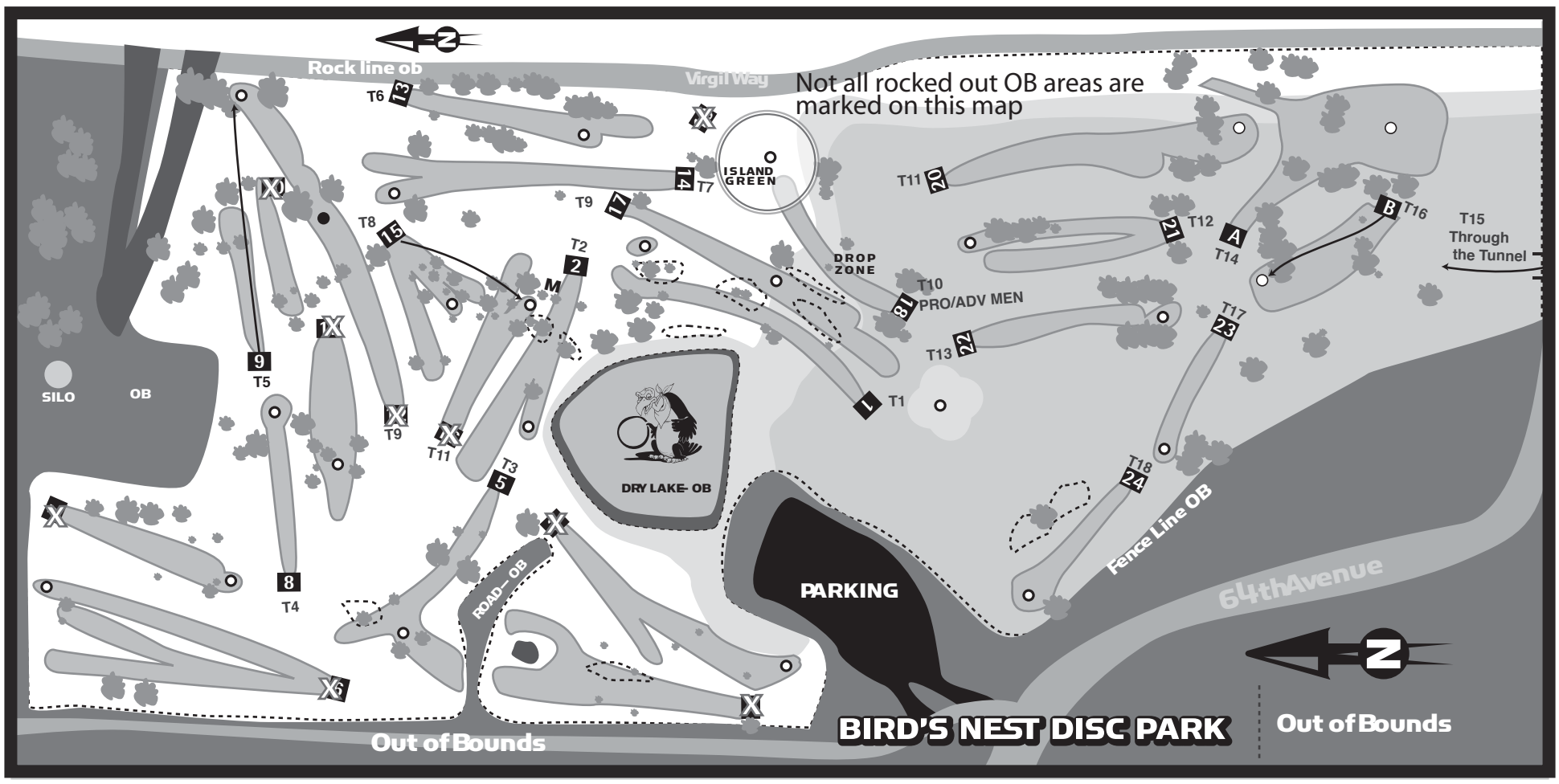

Bird's Nest Ams Round 2

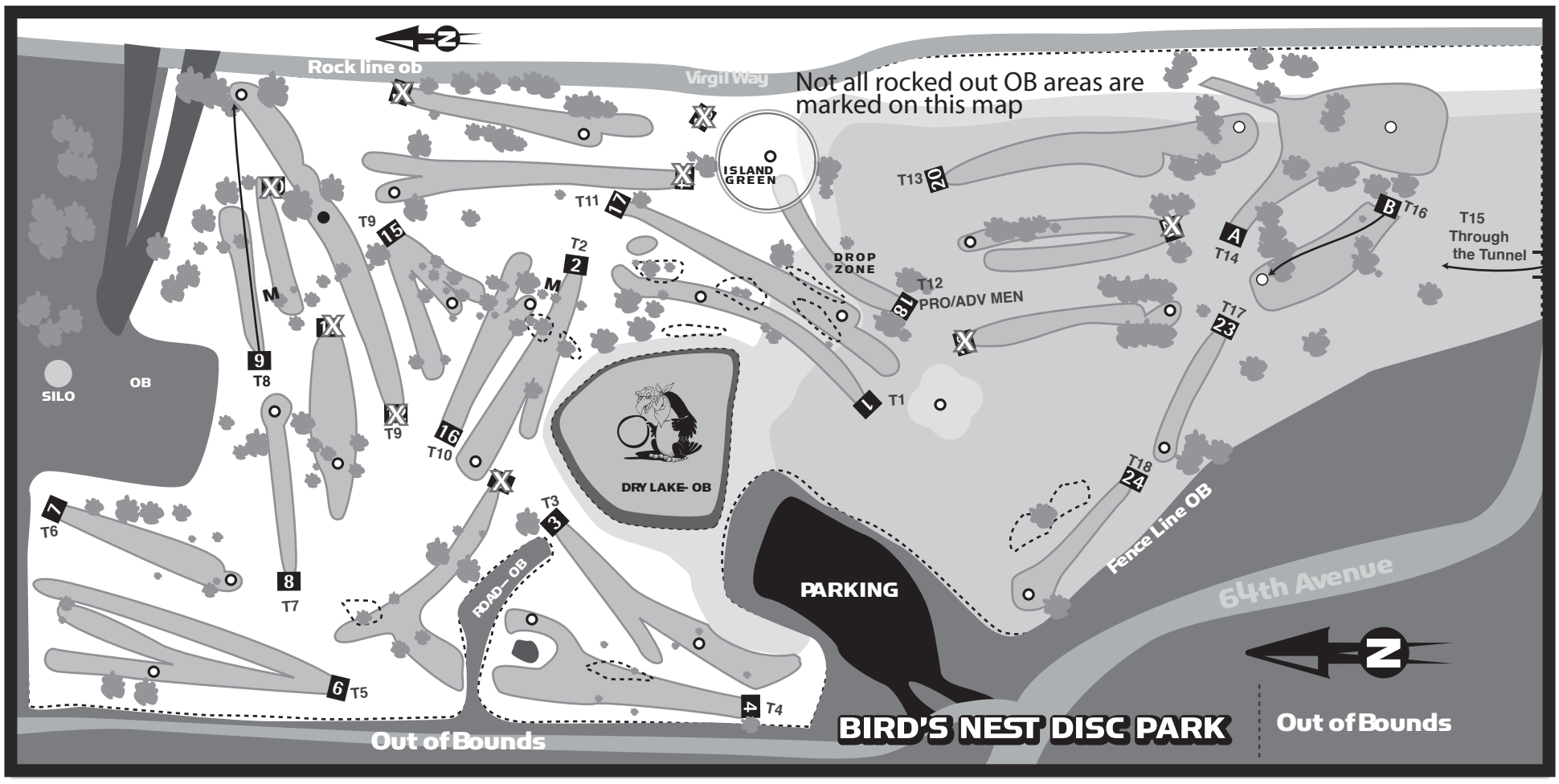

Bird's Nest Pro Round 3

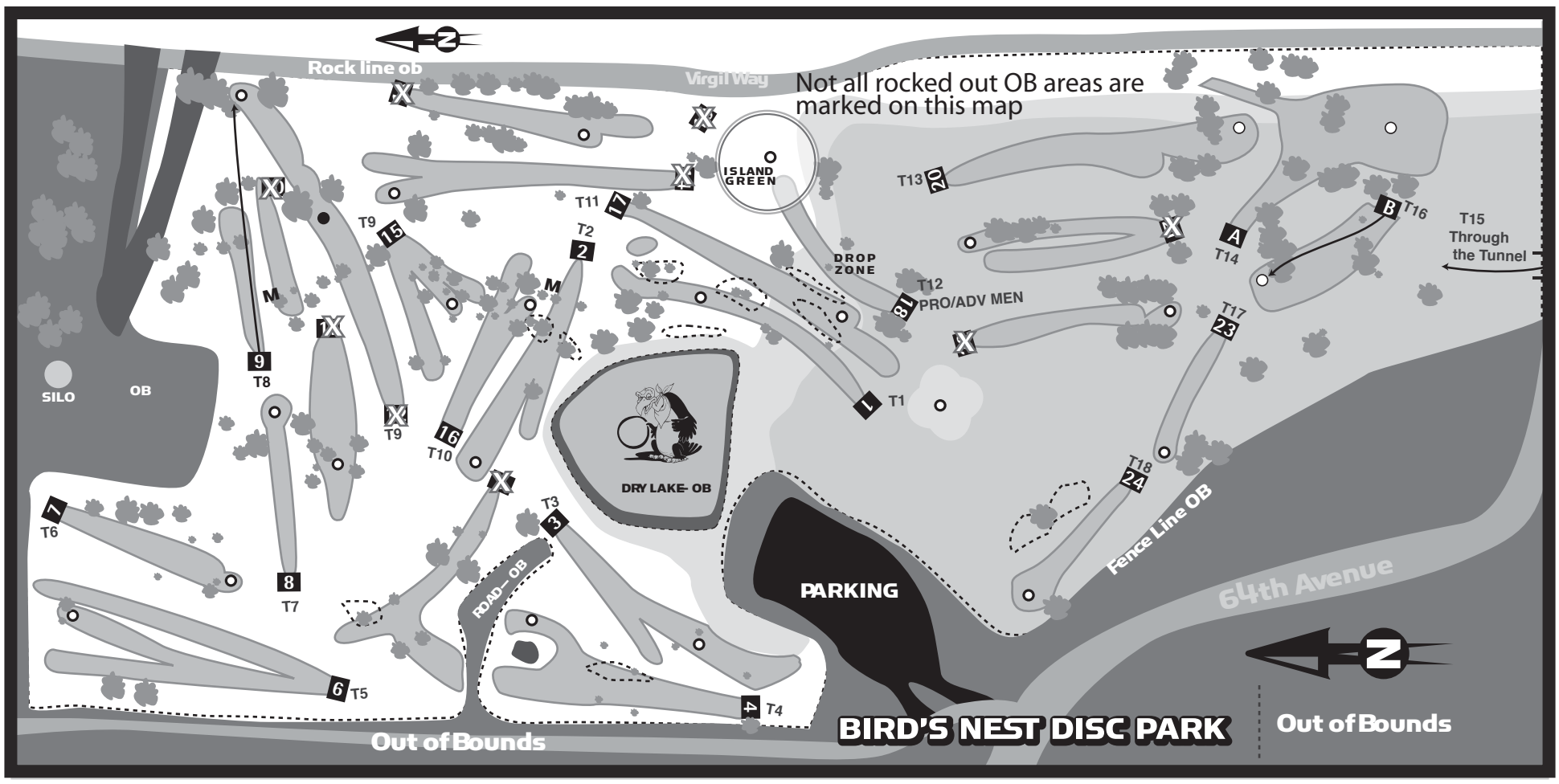

Course Notes BN Round 1 Ams

T1: Hole 1 Long Right
T2: Hole 2 Short Mando Left of marked tree
T3: Hole 5 Middle position
T4: Hole 8
T5: Hole Hole 9 to 12 Long NO MANDO THIS ROUND
T6: Hole 13 Short
T7: Hole 14 Left
T8: Hole 15 to 16's basket
T9: Hole 17 Short
T10: Hole 18 Island Hole, If teeing from Pro/Adv Men Tee Pad and miss the Island, Proceed to Drop Zone.
T11: Hole 20
T12: Hole 21
T13: Hole 22 Medium
T14: Hole A
T15: Tunnel Hole, You must spot or have a spotter.
T16: Hole B
T17: Hole 23
T18: Hole 24

Basic rules for Bird's Nest course:
2 Meter Rule is in effect. All rocked out OB areas are not on your map, but all rocked out areas are considered OB. If you have a question in your group and can't come to a conclusion, play a provisional shot and ask your TD for a resolution.

IMPORTANT! You are playing a modified course, therefore you must play in order of the temporary tee signs. These signs are marked T1, T2, etc. on your map in green, and these T #'s correlate to the notes Above If you are starting on the 8th tournament hole you would look at your map and find T8 and go the corresponding hole. PAY CLOSE ATTENTION TO MARKED OBs ON YOUR MAP. There is a perimeter of marked OB around the course, this should be very well defined by fence line, road, rock, or painted OB.

Course Notes BN Round 2 Ams

T1: Hole 1 Medium
T2: Hole 2 Long
T3: Hole 3 Short
T4: Hole Hole 4 Long Right
T5: Hole 6 Short
T6: Hole 7 Long
T7: Hole 8
T8: Hole Hole 9 to 12 Long MANDO THIS ROUND
T9: Hole 15 Short
T10: Hole 16
T11: Hole 17 Long
T12: Hole 18 Island Hole, If teeing from Pro/Adv Men Tee Pad and miss the Island, Proceed to Drop Zone.
T13: Hole 20
T14: Hole A
T15: Tunnel Hole, You must spot or have a spotter.
T16: Hole B
T17: Hole 23
T18: Hole 24

Basic rules for Bird's Nest course:
2 Meter Rule is in effect. All rocked out OB areas are not on your map, but all rocked out areas are considered OB. If you have a question in your group and can't come to a conclusion, play a provisional shot and ask your TD for a resolution.

IMPORTANT! You are playing a modified course, therefore you must play in order of the temporary tee signs. These signs are marked T1, T2, etc. on your map in green, and these T #'s correlate to the notes Above If you are starting on the 8th tournament hole you would look at your map and find T8 and go the corresponding hole. PAY CLOSE ATTENTION TO MARKED OBs ON YOUR MAP. There is a perimeter of marked OB around the course, this should be very well defined by fence line, road, rock, or painted OB.

Course Notes BN Round 3 Pro's

T1: Hole 1 Medium
T2: Hole 2 Long, Pro Tee Pad
T3: Hole 3 Short
T4: Hole Hole 4 Long Right
T5: Hole 6 Long
T6: Hole 7 Long
T7: Hole 8
T8: Hole Hole 9 to 12 Long MANDO THIS ROUND
T9: Hole 15 Short
T10: Hole 16
T11: Hole 17 Long
T12: Hole 18 Island Hole, If teeing from Pro/Adv Men Tee Pad and miss the Island, Proceed to Drop Zone.
T13: Hole 20
T14: Hole A
T15: Tunnel Hole, You must spot or have a spotter.
T16: Hole B
T17: Hole 23
T18: Hole 24

Basic rules for Bird's Nest course:
2 Meter Rule is in effect. All rocked out OB areas are not on your map, but all rocked out areas are considered OB. If you have a question in your group and can't come to a conclusion, play a provisional shot and ask your TD for a resolution.

IMPORTANT! You are playing a modified course, therefore you must play in order of the temporary tee signs. These signs are marked T1, T2, etc. on your map in green, and these T #'s correlate to the notes Above If you are starting on the 8th tournament hole you would look at your map and find T8 and go the corresponding hole. PAY CLOSE ATTENTION TO MARKED OBs ON YOUR MAP. There is a perimeter of marked OB around the course, this should be very well defined by fence line, road, rock, or painted OB.